

## 10th SOCIAL STUDIES – WORKSHEETS by Rambabu Sunkari

CHAPTER

31

# The World Between Wars 1900-1950 Part - I

#### **WORK SHEET-1**

**Question & Answers** 

### Answer the following questions.

### 1/2 Mark Questions

- 1. Consider the following statements.
  - i. The 20<sup>th</sup> century beginning, the world had a population of 160 cores.
  - ii. The 20<sup>th</sup> century called as the age of Extremes.
  - A. (i) Only these
- B. (ii) only
- C. Both (i) and (ii) D. None of the

2. Find out the odd one.

Britain, Austria, France, Russia.

3. Based on the relationship between the information in the first pair, complete the second pair.

Triple Alliance: 1882:: Triple Entente:?

- 4. When was Second World War started?
- 5. Which international organisation established after First World War?
- 6. Based on the relationship between the information in the first pair, complete the second pair.

Nazism: Germany:: Fascism:?

- 7. Who picked the photograph of Florence Owens during depression?
- 8. "Buy from the Jews, betray your people". This sentence related to which country?
- 9. How many countries participated in treaty of Versailles?
- 10. Arrange the following countries based on its location from East to West. America, Serbia, Britain, Italy.

#### 1 Mark Questions

- 11. What is militarism?
- 12. Define Industrial capitalism?
- 13. Write the immediate cause for world war- I.
- 14. Define aggressive nationalism.
- 15. What is USSR?
- 16. Define power blocks



## 10<sup>th</sup> SOCIAL STUDIES – WORKSHEETS by Rambabu Sunkari

CHAPTER

**The World Between Wars** 1900-1950 Part - I

**WORK SHEET-2** 

**Question & Answers** 

Answer the following questions.

## Mark Questions

- 1. In what ways do you think industrialization has created the conditions for modern
- 2. Make a table to show allies, axis and central powers during first and second world wars.

## **4 Mark Questions**

- 3. How you say 20th century called as the age of extremes?
- 4. What are the different impacts of wars during the first half of 20th century?



10<sup>th</sup> SOCIAL STUDIES – WORKSHEETS by Rambabu Sunkari

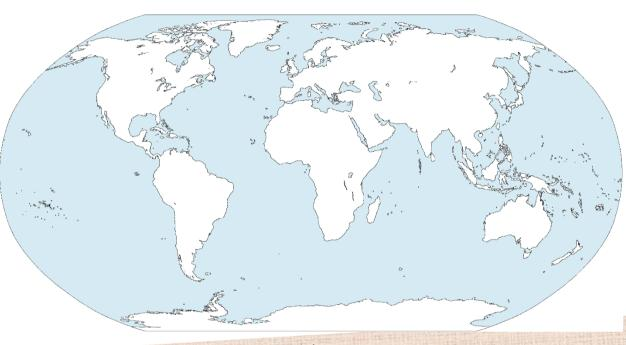
CHAPTER

The World Between Wars 1900-1950 Part - I

**WORK SHEET-3** 

**Map Pointing** 

1. Point out the following points in India map.



- 1. The leader of Triple entente (Britain)
- 2. The leader of Triple Alliance (Germany)
- 3. The city where headquarter of UNO situated (Newark)

The city where headquarter of UNICEF situated (Newark)

- 5. The city where headquarter of League of Nations situated (Geneva)

The city where headquarter of WTO situated (Geneva)

The city where headquarter of WHO situated (Geneva)

- 6. The city where headquarter of International court of justice situated(The Hague)
- 7. France
- 8. Russia
- 9. Austria
- 10. Italy
- 11.Japan





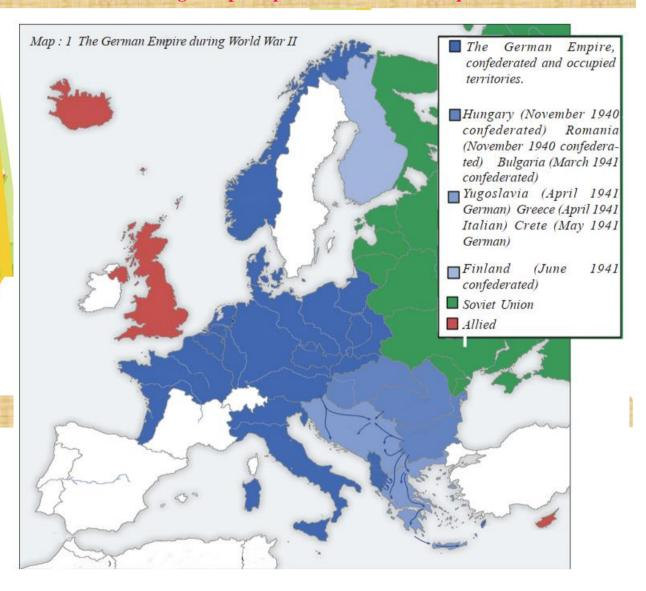
CHAPTER

## The World Between Wars 1900-1950 Part - I

**WORK SHEET-3** 

**Map Reading** 

2. Read the following Europe map and answer the below questions.



- a) Name any two countries which were in German empire during World War II?
- b) Which were in allied group during World War II?





CHAPTER

31

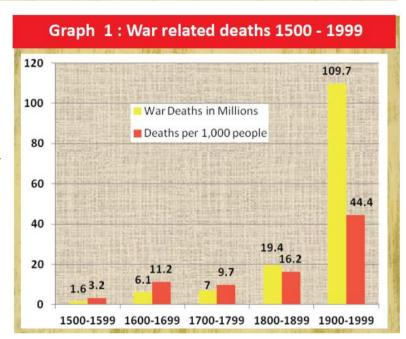
## The World Between Wars

**WORK SHEET-4** 

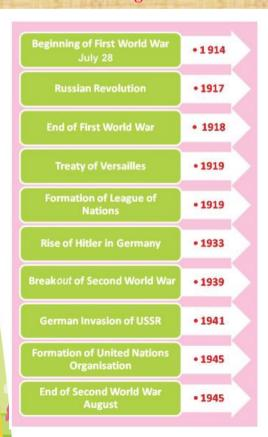
**Information Skill** 

## 3. Read the following Bar graph and answer the below questions.

- a) In 16<sup>th</sup> century war related deaths?
- b) In 1900-1999, deaths per 1000 people?
- c) Why the war deaths century by century increased?
- d) This graph shows which period?



## 4.Read the following Time line chart and below questions.



- a) In which year German attacked on USSR?
- b) In which year UNO formed?
- c) What was the incident took place in 1919?
- d) First World War ended in which year?





## 10th SOCIAL STUDIES – WORKSHEETS by Rambabu Sunkari

CHAPTER

3

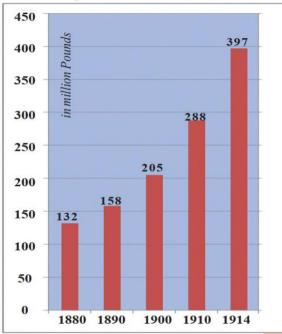
## The World Between Wars

**WORK SHEET-4** 

**Information Skill** 

## 5. Read the following bar graph and answer the below questions.

Graph 2: The Armaments Race



Military expenditure by great powers (Germany, Austria-Hungary, Great Britain, Russia, Italy and France 1880-1914 (source The Times Atlas of World History, London 1978)

- a) This Bar graph shows which aspect?
- b) In which year highest money spent on Arms?
- c) How is the trend in spent money on Arms?
- d) This graph shows which period?

## 6. Write a few lines about the following person.







10<sup>th</sup> SOCIAL STUDIES – WORKSHEETS by Rambabu Sunkari

CHAPTER

31

The World Between Wars 1900-1950 Part - L

**WORK SHEET-4** 

**Information Skill** 

## 7. Write a sentence about every picture.





